

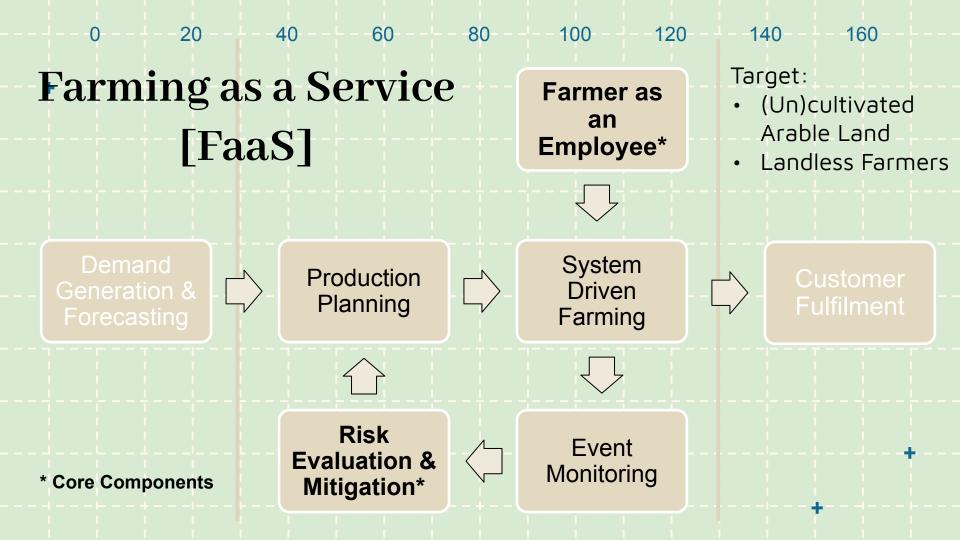
## **Solution**

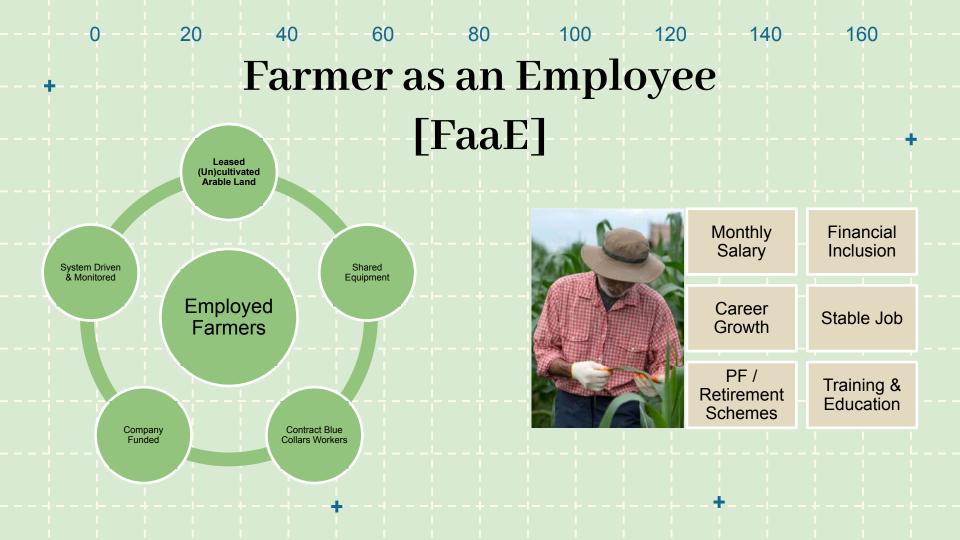


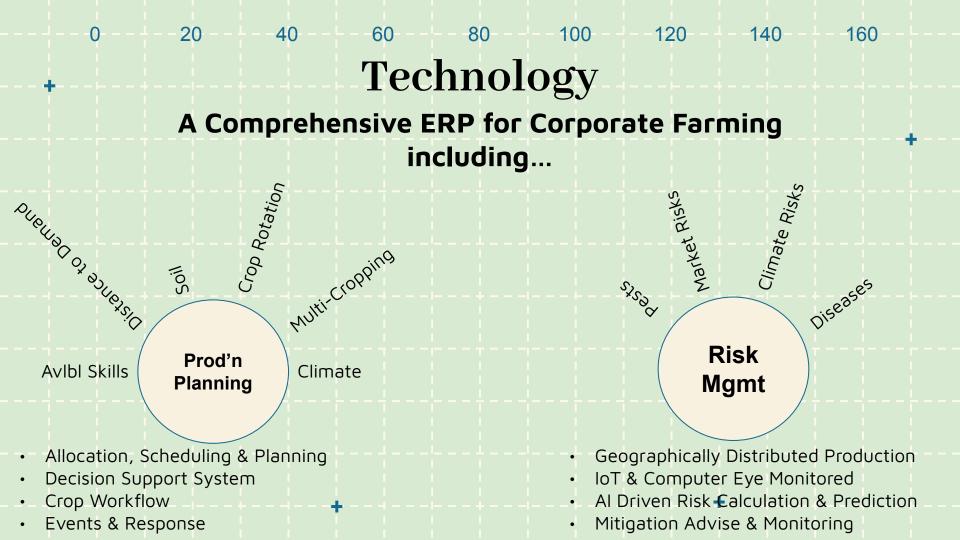
# Farming as a Service (Farmer as an Employee)

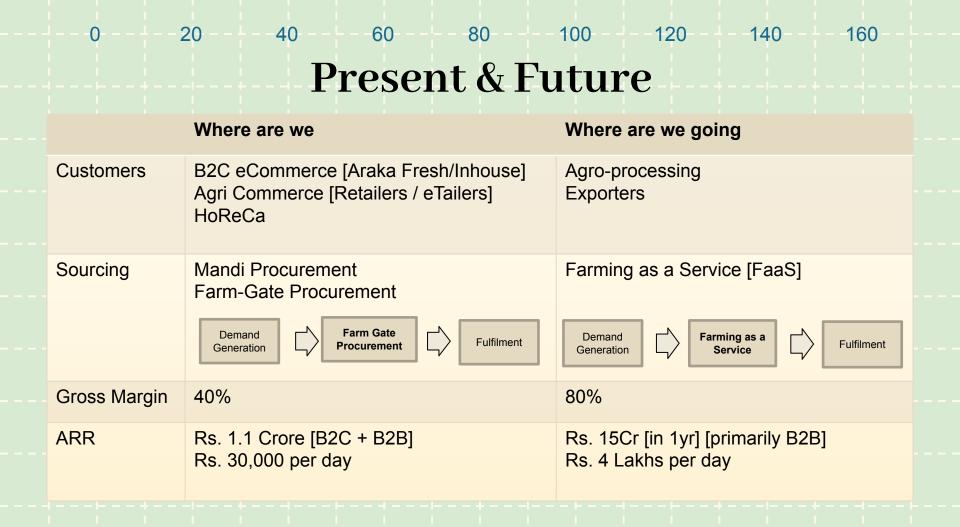


A replicable and scalable 'Corporate Farming' model to grow and build demand led cultivation & supply chains.









## **Unit Economics**

Farmer as an Employee
Salary: 30,000 pm
Responsibility: 10 Acre Land
Crop: Tomato
Annual Output: 300 Tons

- Rs 9,403, the average monthly income of a tenant farmer's home in Telangana
- farmer's home in Telangana

  Source: Agriculture Minister Statement in Lok
  Sabha Dec 15. 2021

vs					
Comparison	Farm Gate Procurement	Farming as a Service			
Cost	Rs. 11 / Kg (Avg) * ex-bowenpally / hyd	Rs. 6.7 / kg @ 15% Loss due to Risks			
Overhead Costs	Rs. 6 / Kg	Rs. 6 / Kg			
Selling Price	Rs. 20 / Kg	Rs. 20 / Kg			
Net Profit	Rs. 3 / Kg	Rs. 7.3 / Kg			
Total Profit 300 Tons	Rs 9 Lacs	Rs. 21.90 Lacs			

Additional Profit: Rs. 13 Lac

#### Annexure 1 – Detailed Calculations

- Be a Tomato Millionaire! KrishiJagran
- Unit Prices Bowenpally Agmarknet.gov.in

#### 25.54 Lakh Acres

Fallow Land in Telangana/2019

#### 18.17 Lakhs

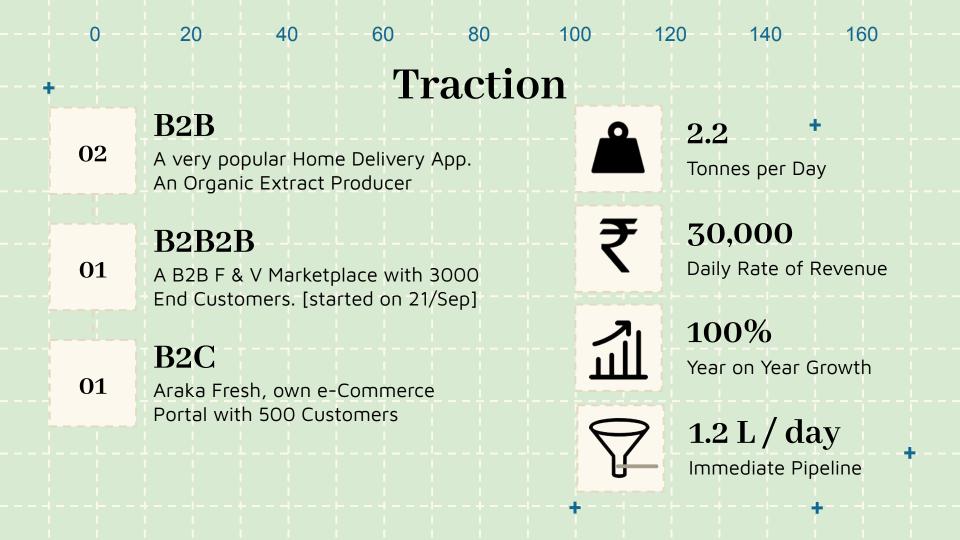
Tenant Farmers with avg 1.08 Acre Holding



Veggies Day Trade - Hyderabad

140

Source: AgMarknet.gov.in - Based on Information from Bowenpally, Gudimalkapur & Other Markets on 30th Aug 2022. Direct trade not counted.



## Management Team



Satak - Satakarni

CEO - Founder

15yrs Tech Services

Entrepreneur



Bhanu Varla

Chief Advisor
Serial Entrepreneur & Investor



80

100

120

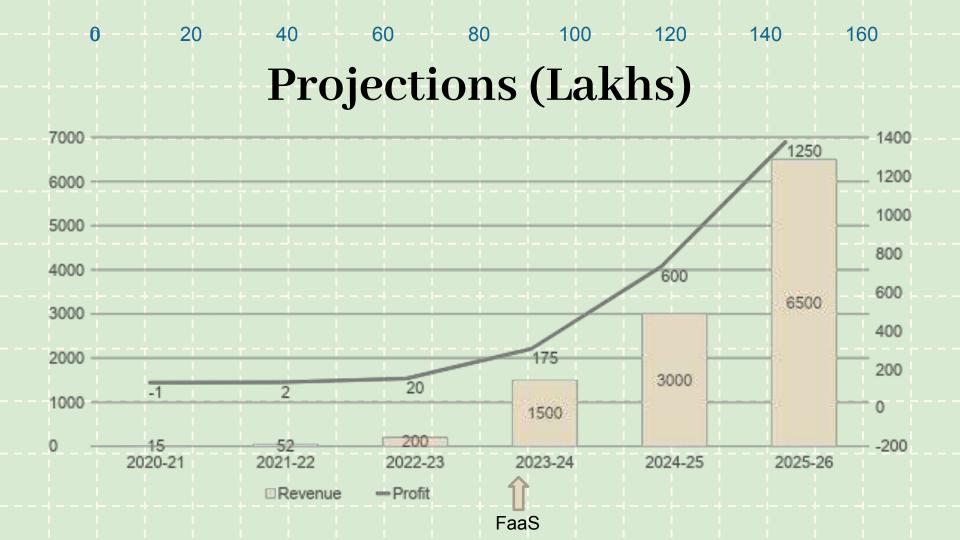
140

**USP** B2B Supply Chain Primarily Focussing on Retailers and HoReCa NinjaCart, WayCool: Customers. Among other features, DeHaat also has a mechanism of Farming as a Service connecting Institutional Buyers with Farmers directly / thru DeHaat: focusing on Auctions. **Agro Processing Industry** B2B Supply Chain Primarily Focussing on Retailers and HoReCa CroFarm: Customers. Market Yard Agents: The **unorganized** sector of Agents.

20

40

60





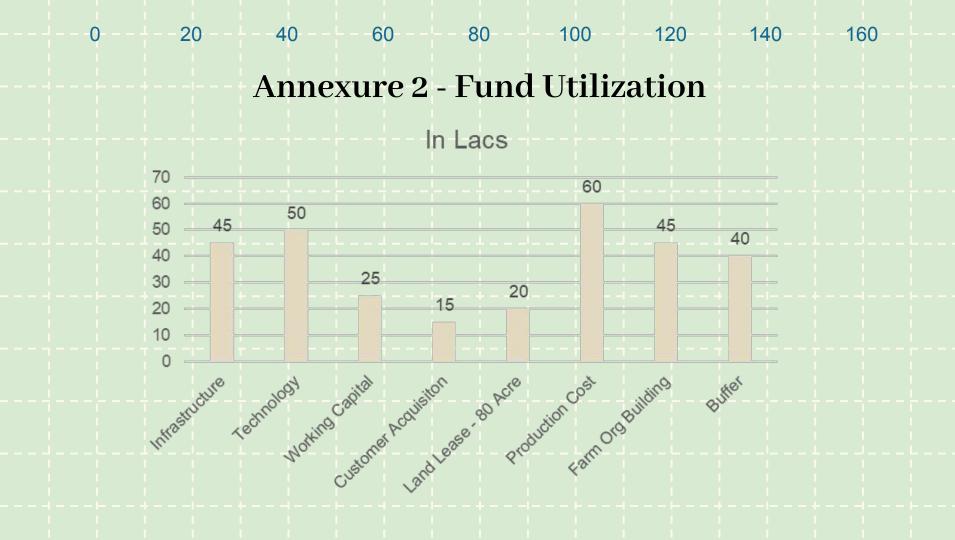


### **Annexure 1 – Unit Economics - Working**

Core Production Co	st
Tomato	i i i
Costs	Rs.
Land Lease [per cycle]	6000
Enhancers & Control Agents	3500
Harvesting	1000
Seed & Treatment	550
Ploughing	1000
Transplant Cost	500
Labour Cost - Other Activities	14400
Misc Costs	4000
Total	30950
* incl Labor & Rentals	
* Per Acre	

Г							
	Farming as a Service Cost						
	i i i		Acres	Period	To	otal (Yrly)	
F	Production Cost Per Acre	30950	10	3 Cycles		928500	
Ç	Salary	30000		12 Months		360000	
1	Net Cost		1			1288500	
E	Buffer	10%				128850	
ľ	Management Cost	25%		T T		322125	
	Gross Total Cost					1675050	
	i i i	<u> -                                    </u>	i_			i – – i – .	
	! ! !	!					
(	Output Per Acre	10000	10	3 Cycles		300000	
	Avg Farm Gate Price	11				3300000	

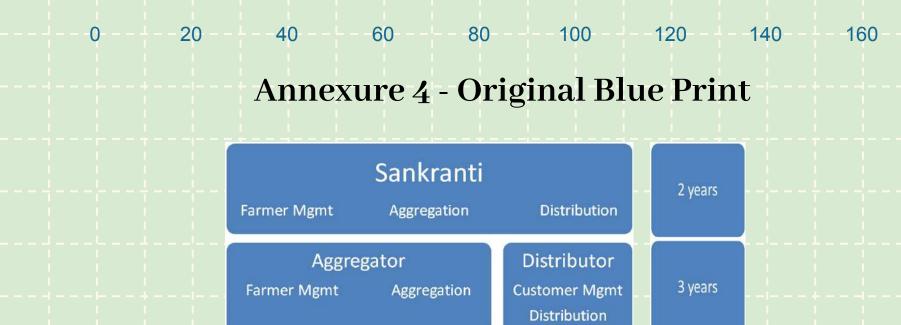
Losses Due to Risks [Climate/Pest etc]	20%	10%
FaaE Cost of Production / Kg	6.97	6.20
Avg Farm Gate Price / Lk	11.00	11.00











Aggregator

Aggregation

Market Place

**Export-Import** 

> 3 years

**Platform** 

Farmer Mgmt

..more..